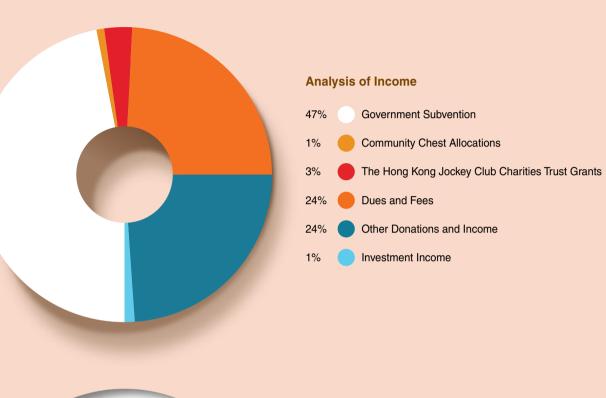
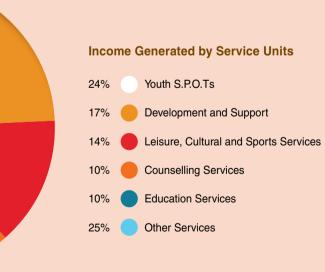
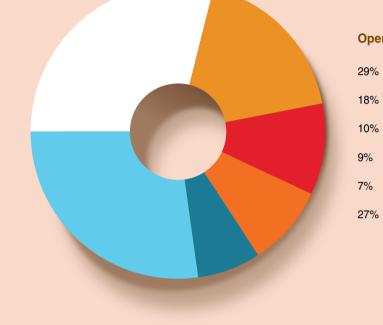

FINANCIAL REVIEW AND HIGHLIGHTS 財務摘要

THE HONG KONG FEDERATION OF YOUTH GROUPS FINANCIAL HIGHLIGHTS FOR THE YEAR ENDED 31 MARCH 2015 (CONSOLIDATED)









Operating Expenditure by Services

- Youth S.P.O.Ts
- Education Services
- Counselling Services
- Development and Support
- Leisure, Cultural and Sports Services
- Other Services

Operating Expenditure by Types

- Personal Emoluments
- Other Charges



THE HONG KONG FEDERATION OF YOUTH GROUPS **STATEMENT OF COMPREHENSIVE INCOME** FOR THE YEAR ENDED 31 MARCH 2015

	2015	2014
	HK\$	HK\$
Income		
Government subvention	214,647,782	213,085,580
Community Chest allocations	5,113,399	5,168,950
Social Welfare Department Grant for Pioneer Project	776,400	741,523
The Hong Kong Jockey Club Charities Trust grants	15,030,860	11,132,904
Lotteries Fund recurrent grants	1,936,531	2,127,033
Beat Drugs Fund recurrent grants allocation	1,497,739	955,875
Quality Education Fund recurrent grants	1,292,816	849,260
Dues and fees Other donations and income	133,135,717	114,328,360
Interest income	86,712,413	71,240,194
Dividend income from available-for-sale financial assets	3,650,137 1,213,052	3,558,835 861,616
Grants for capital expenditures	48,056,901	47,493,018
Net realised gains on disposals of available-for-sale financial assets		201,450
	513,063,747	471,744,598
Expenditure		
Salaries and allowances	242,528,162	238,557,786
Retirement benefit costs	21,335,990	20,736,286
Rent	14,493,965	14,165,868
Government rent	671,982	583,570
Rates	2,617,957	2,148,234
Administrative expenses	2,573,729	2,585,178
Utilities	6,297,272	6,084,987
Stores and equipment	7,477,499	6,306,095
Transport and travelling	927,641	1,027,173
Staff amenities	629,953	658,116
Audit fee	556,700	517,000
Losses on disposals of property, plant and equipment	271,741	5,049
Depreciation of property, plant and equipment	56,165,174	55,833,091
Programme expenses	129,655,732	106,449,261
Net exchange losses Miscellaneous expenses	312,661 2,626,563	118,149 2,991,089
	489,142,721	458,766,932
Surplus for the year	23,921,026	12,977,666
Other comprehensive income		
Items that may be reclassified to statement of income or expenditure		
Net realised gains on disposals of available-for-sale financial assets	(649,620)	(201,450)
Fair value gains on available-for-sale financial assets	1,119,088	2,967,574
Other comprehensive income for the year	469,468	2,766,124
Total comprehensive income for the year	24,390,494	15,743,790

The statement on non-statutory accounts for this document is presented on page 101.

THE INCORPORATED MANAGEMENT COMMITTEE OF **HKFYG LEE SHAU KEE PRIMARY SCHOOL STATEMENT OF COMPREHENSIVE INCOME** FOR THE YEAR ENDED 31 AUGUST 2014

	me
	rnment grants
	nditioning fee received
	interest income
	tions for Teaching and Learning Enhancement Scheme
	donations
	ne from sundry sales
	y Education fund y Club life-wide learning fund
	amme income
U	s for capital expenditures
	y income
Expe	nditure
-	
Iota	income less expenditure
Othe	r comprehensive income for the year
Tota	comprehensive income/(loss) for the year
Repr	esenting:
Accur	nulated fund
	rnment grants reserve
Gove	
	ing and Learning Enhancement Scheme

HK\$ 22,334,659 135,300 160 500,000 10,880 120,748 42,467 412,540 216,193 23,772,947 (23,822,016) (49,069) -(49,069) (13,315) (261,190) 207,499 17,937

2013

2014

HK\$

25,342,127

156,300

500,000

134,551

247,800 56,435

559,134

523,057 159,020

27,684,529

(26,926,289)

758,240

758,240

37,971

466,339

53,895

200,035

758,240

-

5,900

205

(49,069)

_

HKFYG LEE SHAU KEE COLLEGE LIMITED STATEMENT OF COMPREHENSIVE INCOME FOR THE YEAR ENDED 31 AUGUST 2014

	2014	2013
	HK\$	HK\$
Income		
Donations	635,135	429,587
Government subsidy	34,230,600	32,953,415
Interest income	5,405	1,870
School fees	14,339,808	15,057,916
Sundry income	605,473	599,464
Grants for capital expenditures	14,400	-
	49,830,821	49,042,252
Expenditure	(44,704,240)	(40,742,757)
Total income less expenditure	5,126,581	8,299,495
Other comprehensive loss		
Items that may be reclassified to statement of income or expenditure		
Capital expenditures financed by setup fund	(33,741)	(95,175)
Provision for fee remission	(206,754)	(33,570)
Total comprehensive income for the year	4,886,086	8,170,750
Representing:		
Accumulated fund	4,982,593	8,278,985
Deferred capital reserve	110,247	(3,975)
Fee remission reserve	(206,754)	(33,570)
Government grants reserve	-	(70,690)
	4,886,086	8,170,750

THE HONG KONG FEDERATION OF YOUTH GROUPS' LEE SHAU KEE YOUTH EXCHANGE FUND STATEMENT OF COMPREHENSIVE INCOME FOR THE YEAR ENDED 31 MARCH 2015

Income Interest inc	ome
Dividend in	
	d gains on disposal of financial assets at fair value ther comprehensive income
Expendit	ure
Auditor's re	muneration
Miscellane	pus expenses
	for the year
	or the year mprehensive income/(loss)
Other co	
Other co Items that	mprehensive income/(loss)
Other co Items that Net realise through o Net fair val	mprehensive income/(loss) may be reclassified to statement of income or expenditu d gains on disposal of financial assets at fair value
Other co Items that Net realise through o Net fair val through o	mprehensive income/(loss) may be reclassified to statement of income or expenditue d gains on disposal of financial assets at fair value ther comprehensive income ue gains/(losses) on financial assets at fair value

STATEMENT ON NON-STATUTORY ACCOUNTS FOR THE HONG KONG FEDERATION OF YOUTH GROUPS FOR THE YEAR ENDED 31 MARCH 2015

The figures relating to the year ended 31 March 2015 included on page 98 are not the Federation's statutory annual financial statements for that year. Further information relating to those statutory financial statements required to be disclosed in accordance with section 436 of the Companies Ordinance is as follows:

The Federation will deliver those financial statements to the Registrar of Companies in due course as required by section 662(3) of, and Part 3 of Schedule 6 to, the Companies Ordinance.

The Federation's auditor has reported on those financial statements. The auditor's report was unqualified; did not include a reference to any matters to which the auditor drew attention by way of emphasis without qualifying its reports; and did not contain a statement under sections 406(2), 407(2) or (3) of the Companies Ordinance.

2015	2014
HK\$	HK\$
1,934	230
275,393	241,662
350,057	-
627,384	241,892
15,500	15,500
897	597
16,397	16,097
610,987	225,795
(350,057)	-
1,419,395	(207,895)
1,069,338	(207,895)
1,680,325	17,900