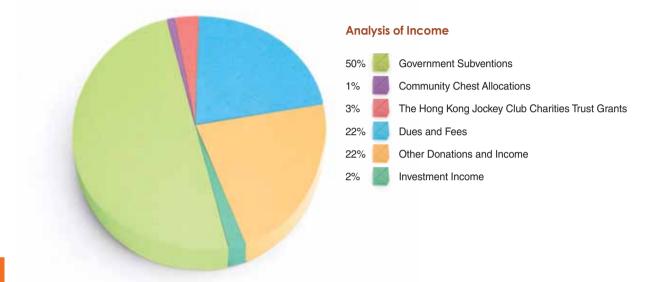
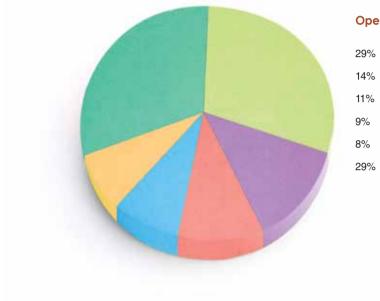
# Financial Review and Highlights 財務摘号

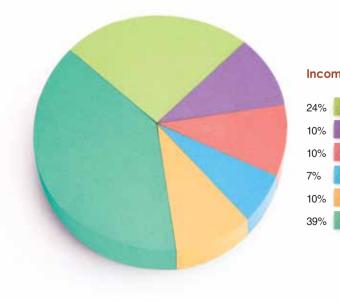
Highlig Ę

92

THE HONG KONG FEDERATION OF YOUTH GROUPS FINANCIAL HIGHLIGHTS FOR THE YEAR ENDED 31 MARCH 2013 (CONSOLIDATED)

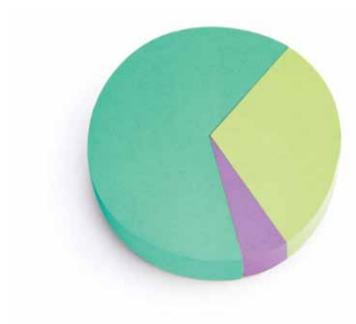






## Income Generated by Service Units





# Operating Expenditure by Services

Youth S.P.O.Ts Education Services Counselling Services Employment Services Leisure, Cultural and Sports Services Other Services



## Operating Expenditure by Types



Other Charges

Rent and Rates



# THE HONG KONG FEDERATION OF YOUTH GROUPS STATEMENT OF COMPREHENSIVE INCOME FOR THE YEAR ENDED 31 MARCH 2013

	2013 HK\$	2012 HK\$
Income		
Government subvention	209,607,363	195,921,629
Community Chest allocations	5,382,767	6,280,198
Social Welfare Department Grant for Pioneer Project	419,990	1,382,191
The Hong Kong Jockey Club Charities Trust grants	13,304,075	9,830,086
Lotteries Fund recurrent grants	1,664,302	883,979
Beat Drugs Fund recurrent grants allocation	1,421,687	2,100,804
Quality Education Fund recurrent grants	-	219,408
Office of the Government Chief Information Officer allocation	-	1,127,617
Dues and fees	100,040,658	89,765,834
Other donations and income	80,785,179	83,958,561
Interest income	3,713,003	2,832,119
Dividend income from available-for-sale financial assets	1,021,844	1,491,106
Grants for capital expenditures	32,870,419	18,926,062
Net realised gains/(losses) on disposals of available-for-sale financial assets	2,777,254	(965,401)
Net exchange gains	1,079,138	2,226,645
	454,087,679	415,980,838
Expenditure Salaries and allowances	234,767,997	219,580,743
Retirement benefit costs	20,333,360	18,503,671
Rent	13,141,434	10,084,475
Government rent		
Rates	537,688	476,614
	1,641,669	1,659,031
Administrative expenses	2,136,884	1,876,747
Utilities	5,573,693	4,823,174
Stores and equipment	6,171,577	5,381,298
Transport and travelling	1,078,159	1,040,753
Staff amenities	584,426	582,676
Audit fee	497,700	456,900
Losses on disposal of property, plant and equipment	98,450	20,498
Depreciation of property, plant and equipment	38,818,009	23,930,436
Programme expenses	105,928,093	98,026,120
Miscellaneous expenses	3,355,986	2,066,515
	434,665,125	388,509,651
Surplus for the year	19,422,554	27,471,187
Other comprehensive loss		
Net realised (gains)/losses on disposals of available-for-sale financial assets	(2,777,254)	965,401
Fair value gains/(losses) on available-for-sale financial assets	2,585,632	(6,588,658)
Other comprehensive loss for the year	(191,622)	(5,623,257)
Total comprehensive income for the year	19,230,932	21,847,930

# THE INCORPORATED MANAGEMENT COMMITTEE OF HKFYG LEE SHAU KEE PRIMARY SCHOOL STATEMENT OF COMPREHENSIVE INCOME FOR THE YEAR ENDED 31 AUGUST 2012

#### Income

Government grants
Air-conditioning fee received
Allocation from Standing Committee on Language Education and Research for Putonghua Scheme
Bank interest income
Donations for Teaching and Learning Enhancement Scheme
Other donations
Income from sundry sales
Jockey Club life-wide learning fund
Programme income
Sundry income

#### Expenditure

## Total income less expenditure

Other comprehensive income Government grants for capital expenditures

## Total comprehensive income for the year

## **Representing:**

Accumulated fund Government grants reserve Teaching and Learning Enhancement Scheme Deferred capital reserve

94

	2011	2012
	HK\$	HK\$
	20,819,806	20,606,322
	158,100	140,175
	175,739	-
	48	114
	-10	500,000
	232,193	40,069
	135,298	119,457
		•
	32,485	35,480
	181,356	445,330
	122,521	149,946
	21,857,546	22,036,893
	(22,074,472)	(21,609,217)
95	(216,926)	427,676
財		
務摘	581,451	
要	364,525	427,676
	(38,468)	(28,660)
	182,969	172,491
		434,225
	220,024	(150,380)
		(100,000)
	364,525	427,676



# HKFYG LEE SHAU KEE COLLEGE LIMITED STATEMENT OF COMPREHENSIVE INCOME FOR THE YEAR ENDED 31 AUGUST 2012

	2012 HK\$	2011 HK\$
Income		
Donations	205,636	100,294
Government subsidy	28,546,171	24,572,976
Interest income	1,265	328
School fees	14,474,592	12,333,654
Sundry income	575,925	607,065
	43,803,589	37,614,317
Expenditure	(38,090,098)	(30,841,975)
Total income less expenditure	5,713,491	6,772,342
Other comprehensive income		
Capital expenditures financed by setup fund	(235,406)	(1,350,755)
Provision for fee remission	229,741	431,886
Total comprehensive income for the year	5,707,826	5,853,473
Representing:		
Accumulated fund	5,150,936	6,388,175
Deferred capital reserve	308,863	(1,018,992)
Fee remission reserve	229,741	431,886
Government grants reserve	18,286	52,404
	5,707,826	5,853,473

# THE HONG KONG FEDERATION OF YOUTH GROUPS' LEE SHAU KEE YOUTH EXCHANGE FUND STATEMENT OF COMPREHENSIVE INCOME FOR THE YEAR ENDED 31 MARCH 2013

Income Interest income Dividend income	
Expenditure Auditor's remuneration Miscellaneous expenses	
Surplus for the year	
Other comprehensive income/(loss) Net fair value gains/(losses) on financial assets at fair value through other comprehensive income	
Other comprehensive income/(loss) for the year	
Total comprehensive income/(loss) for the year	

2013 HK\$	2012 HK\$
1,183 237,010	653 248,721
238,193	249,374
15,500 567	15,500 610
16,067	16,110
222,126	233,264
356,477	(2,089,609)
356,477	(2,089,609)
578,603	(1,856,345)



